E 0023

now! no.14

CLASSICS. AND POP AT THE PRESS OF A BUTTON.

In the daytime now! no.14 has a quite solid form of design: classical, timeless, high-gloss – yet still quite sedate. Partly glass, partly lacquered, partly wood. Modest tones, perfect workmanship. Straightforward and yet playful: in now! no.14 you get the full range with atmospheric lighting effects. Sometimes quiet, sometimes loud, sometimes monochrome, sometimes coloured. And it changes with you to suit your mood and situation. A perfect match? Then just think about what little works of art you would like to exhibit under the glass bonnets with their bright alternating colours in now! no.14.

Planning notes

Lists of versions

Carcase versions

White lacquer Grey lacquer

Glass bonnets of stained glass, rear wall of glass bonnets in carcase versions

Front versions

High-gloss white lacquer High-gloss grey lacquer Natural oak Core walnut

(Wall-) assembly units, lowboards, sideboards, highboards

Carcase in carcase versions



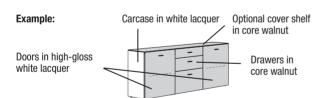
Open units, open wall units, wall shelves

Open units, open wall units and wall shelves in the versions white lacquer, grey lacquer, natural oak or core walnut



Changing versions:

In now! no.14 colour combinations within individual units are possible. In this case please state the versions clearly and separately in the order! Please state all the versions clearly in the order!



- hülsta-MagicClose: All wooden hinge-doors with hülsta-MagicClose (gentle closing)
- hülsta-SoftFlow: All drawers with auto pull-in feature with brake as fully pull-out units
- Since 1996, we are entitled to label all of our modular furniture and base frames with the strictly regulated "Blue Angel", which awards products that are low in emissions and especially environmentally friendly.



Please be sure to see the "now! general" chapter on the following subjects:

- Important notes on including lighting Remote control set for LED lamps
- IR repeater set for lowboards
 Flatscreen TV sizes overview
- Flap hinge
- Wall units
- Maximum loads
- Quality of walls / assembly instructions



Planning notes

Planning assembly units / sideboards / highboards

Planning step 1




Choice of type

Please note:

Please state all the versions clearly in the order (see here the information on the previous page).

Planning step 2



Choice of optional cover shelf

in the required version (can only be fitted on top of assembly units and sideboards without a glass bonnet)

Please note:

If assembly units are planned adjacently it is possible to include a full-length cover shelf.

Planning step 3



Choice of optional accessories

(can only be fitted in assembly units, sideboards and highboards with a glass bonnet) such as:

- Glass shelf with LED lamp
- Glass shelf with RGB-LED lamp

Planning a lowboard

Planning step 1




Choice of the type

Please note:

Please state all the versions clearly in the order (see here the information on the previous page).

Planning step 2



Choice of optional cover shelf in the required version

Planning step 3



Choice of optional accessories

such as:

- Glass bonnet
- Legs (set of 5)

Planning wall units

Planning step 1



Choice of the type

Please state all the versions clearly in the order (see here the information on the previous page).

Wall units with door



Wall units with door

Please be sure to state the required handle position (optionally at the top or at the bottom on the door) when ordering wall units with door.

Planning step 2



Choice of optional accessories

such as:

- Glass shelf with LED lamp
- Glass shelf with RGB-LED lamp

Planning a bedroom

Choice of bedroom furniture

You will find the wardrobes and functional and high-quality wardrobe interior fittings, beds and ancillary units as well as base frames and mattresses in the separate now! wardrobes, now! sleeping and now! sleeping systems chapters.

recommended retail prices.

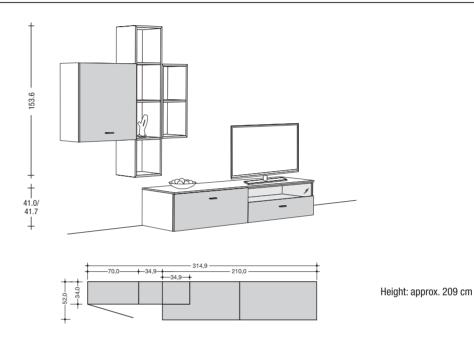


Special combinations

Special combinations are arrangements that are reduced in price. This price advantage is only available when the arrangement is ordered exactly as described. The special combinations can be enhanced by including accessories. These are charged extra.

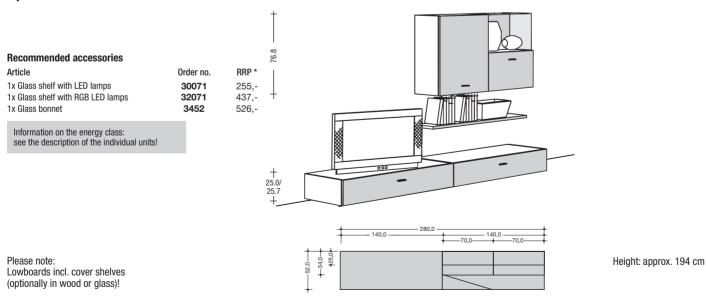
ADVANTAGE!

Special combination



Article	Special combination		
	with wooden cover shelf with glass cover shelf		
Order no.	990003 (as illustrated) / 991003 (vice versa)	990103 (as illustrated) / 991103 (vice versa)	
RRP *	2.470,-	2.470,-	

Special combination



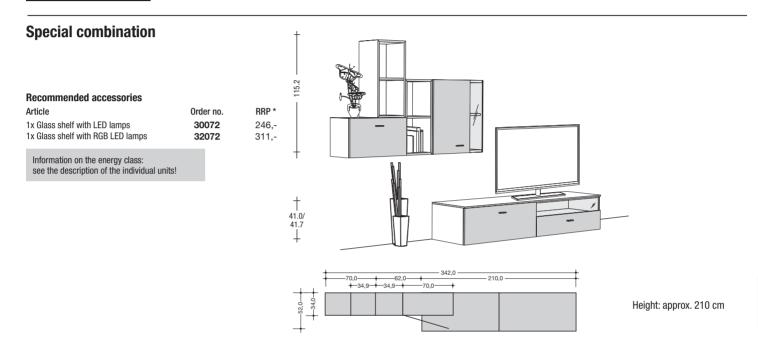
Article	Special co	mbination	
Artiolo	with wooden cover shelves	with glass cover shelves	
Order no.	990001 (as illustrated) / 991001 (vice versa)	990101 (as illustrated) / 991101 (vice versa)	
1 RRP *	2.800,-	2.800,-	



Special combinations

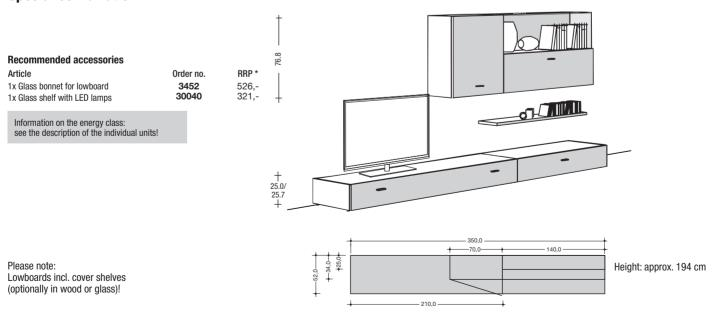
Special combinations are arrangements that are reduced in price. This price advantage is only available when the arrangement is ordered exactly as described. The special combinations can be enhanced by including accessories. These are charged extra.

ADVANTAGE!



Article	Special combination				
	with wooden cover shelf	with glass cover shelf			
Order no.	990004 (as illustrated) / 991004 (vice versa)	990104 (as illustrated) / 991104 (vice versa)			
RRD *	2 965 -	2 965 -			

Special combination

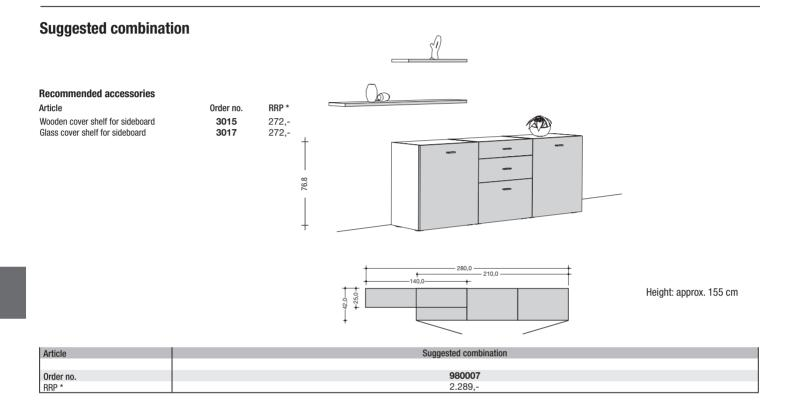


Article	Special combination			
	with wooden cover shelves with glass cover shelves			
Order no.	990002 (as illustrated) / 991002 (vice versa)	990102 (as illustrated) / 991102 (vice versa)		
RRP *	3.326,-			

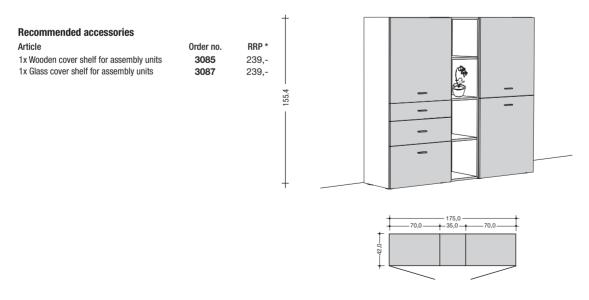


Suggested combinations

As an alternative to planning an individual unit from the complete range there is the possibility of choosing from specially suggested combinations. This eases planning. Incorporating accessories can enhance the suggested combinations. These are charged extra.



Suggested combination



Article	Suggested combination	
Order no.	980008 (as illustrated) / 981008 (vice versa)	
Order no. RRP *	2.569,-	



Suggested combinations

As an alternative to planning an individual unit from the complete range there is the possibility of choosing from specially suggested combinations. This eases planning. Incorporating accessories can enhance the suggested combinations. These are charged extra.

Suggested combination

Recommended accessories

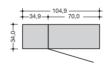
 Article
 Order no.
 RRP *

 1x Glass shelf with LED lamps
 30072
 246,

 1x Glass shelf with RGB LED lamps
 32072
 311,

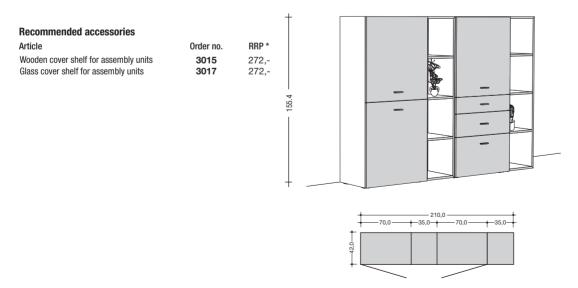
Information on the energy class: see the description of the individual units!





Article	Suggested combination	
Order no.	980009 (as illustrated) / 981009 (vice versa)	
RRP *	2.207	

Suggested combination



Article	Suggested combination
Order no.	980011 (as illustrated) / 981011 (vice versa)
RRP *	2.965,-

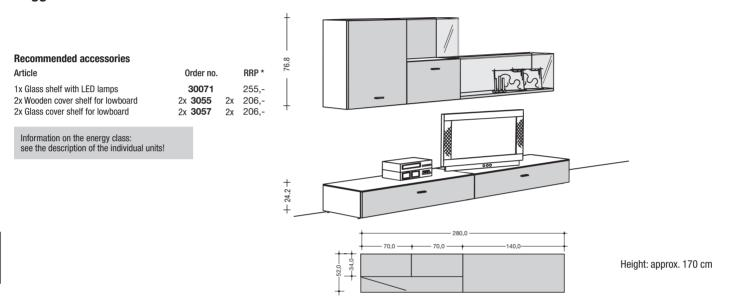
Lists of versions: see introductory pages



Suggested combinations

As an alternative to planning an individual unit from the complete range there is the possibility of choosing from specially suggested combinations. This eases planning. Incorporating accessories can enhance the suggested combinations. These are charged extra.

Suggested combination



Article	Suggested combination
711 11010	99
Ordor no	980001 (as illustrated) / 981001 (vice versa)
Order no.	900001 (ds illustrated) / 901001 (vice versa)
DDD *	3 303 -
RRP *	3.393

Type list



made in germany

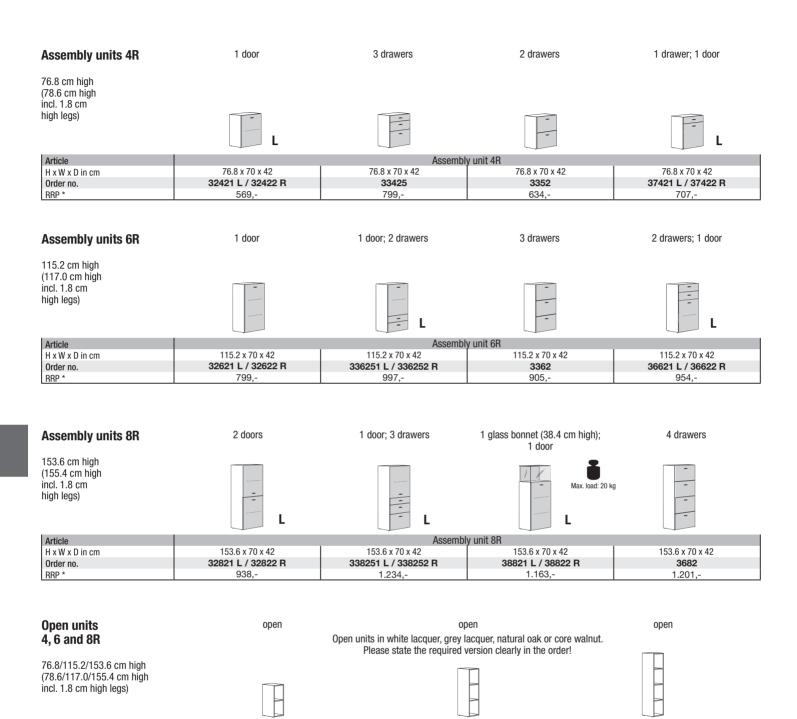
Possible arrangements





* All prices stated are recommended retail prices.





Cover shelves for assembly units without glass bonnet

H x W x D in cm

Order no.

RRP *

Optional wooden cover shelf for assembly units in natural oak or core walnut. Please state the required version clearly in the order!

Open unit 4R

76.8 x 35 x 39.7

3132

288,

Optional glass cover shelf for assembly units of rear-lacquered glass, white or grey. Please state the required version clearly in the order!

Open unit 8R

153.6 x 35 x 39.7

3182

404,





Article	Wooden cover shelf				Glass cover shelf					
H x W x D in cm	1.5 x 70 x 42	1.5 x 105 x 42	1.5 x 140 x 42	1.5 x 175 x 42	1.5 x 210 x 42	0.8 x 70 x 42	0.8 x 105 x 42	0.8 x 140 x 42	0.8 x 175 x 42	0.8 x 210 x 42
Order no.	3075	3065	3045	3085	3015	3077	3067	3047	3087	3017
RRP *	155,-	180,-	206,-	239,-	272,-	155,-	180,-	206,-	239,-	272,-

Open unit 6R

115.2 x 35 x 39.7

3162

387



Lamps for assembly units with glass bonnet Glass shelf with LED lamps; incl. footswitch and preliminary transformer. Later fitting is not possible. Glass shelf with RGB LED lamps; incl. remote control unit and preliminary transformer. Units can be illuminated in all desired colours with the glass shelf with RGB LED lamps. Later fitting is not possible.

Remote control for LED lamps: Type **3333** 97,

This luminaire contains built-in LED lamps of the energy classes A++ to A. The lamps cannot be changed in the luminaire. 12 V $\,$

Article	Glass shelf with LED lamps	Glass shelf with RGB LED lamps
	for 70 cm wide assembly units; 3.0 W	for 70 cm wide assembly units; 5.2 W
Order no.	30070	32070
RRP *	262,-	453,-

Fitted shelf for assembly units

__

Article	Fitted shelf
H x W x D in cm	1.6 x 66.6 x 37.7
Order no.	3702
RRP *	59,-

Lowboards 1R 1 flap with 1 partition 1 flap with 3 partitions

22.4 cm high (24.2 cm high incl. 1.8 cm high legs)

Usable inside dims. per compartment: Height: 18.5 cm

Width: 67.4 cm Depth: 44.8 cm Usable inside dims. outer (inner) compartments: Height: 18.5 cm

Height: 18.5 cm Width: 44.8 cm (55.7 cm) Depth: 44.8 cm

IR repeater set for lowboards:

Type **7777** 130,-



per compartment:

Article	Lowboard 1R		
H x W x D in cm	22.4 x 140 x 52 22.4 x 210 x 52		
Order no.	3442	3412	
RRP *	602,-	816,-	

Lowboard 2R

1 drawer with wooden/glass front; 1 flap

38.4 cm high (40.2 cm high incl. 1.8 cm high legs)




Article	Lowboard 2R
H x W x D in cm	38.4 x 210 x 52
Order no.	3461 (as illustrated) / 3462 (vice versa)
RRP *	1.152,-

Accessories for lowboards

Optional wooden cover shelf for lowboards in natural oak or core walnut. Please state the required version clearly in the order! Optional glass cover shelf for lowboards of rear-lacquered glass, white or grey. Please state the required version clearly in the order! Set of 5 Usable inside dims.

Height: 15.2 cm Width: 68.7 cm Depth: 37.2 cm



Article	Wooden c	over shelf	Glass co	ver shelf	Glass bonnet	Legs (set of 5)
H x W x D in cm	1.5 x 140 x 52	1.5 x 210 x 52	0.8 x 140 x 52	0.8 x 210 x 52	16 x 140 x 37.3	8.6 x 9.2 x 2.0
Order no.	3055	3025	3057	3027	3452	3400
DDD *	006	011	000	044	500	101

E 0023

Sideboards, highboards

76.8/92.8/115.2 cm high (78.6/94.6/117.0 cm high incl. 1.8 cm high legs)



Max. load of glass bonnets: 20 kg

1 glass bonnet (16.0 cm high); 1 glass bonnet (16.0 cm high); 2 doors; 2 drawers 2 doors; 2 drawers 1 glass bonnet (16.0 cm high); 3 doors; 3 drawers 2 doors; 4 drawers

1 glass bonnet (16.0 cm high); 3 doors; 3 drawers



2 doors; 3 drawers











Article	Sideboard 4R		Sideboard 4.5R		Highboard 6R	
H x W x D in cm	76.8 x 210 x 42	76.8 x 210 x 42	92.8 x 140 x 42	92.8 x 210 x 42	115.2 x 210 x 42	115.2 x 210 x 42
Order no.	39325	39425	39525	38521 L / 38522 R	3862	38721 L / 38722 R
RRP *	1.976,-	2.289,-	1.828,-	3.130,-	2.470,-	3.294,-
	·	•		•		

Cover shelves for sideboards and highboards without glass bonnet Optional wooden cover shelves for side- and highboards without glass bonnet in natural oak or core walnut. Please state the required version clearly in the order!

Optional glass cover shelves for side- and highboards without glass bonnet of rear-lacquered glass, white or grey. Please state the required version clearly in the order!





Article	Wooden c	over shelf	Glass cover shelf		
H x W x D in cm	1.5 x 140 x 42 1.5 x 210 x 42		0.8 x 140 x 42	0.8 x 210 x 42	
Order no.	3045	3015	3047	3017	
RRP *	206,-	272,-	206,-	272,-	

Lamps for sideboards and highboards Glass shelf with LED lamps; incl. footswitch and preliminary transformer. Later fitting is not possible. Glass shelf with RGB LED lamps; incl. remote control unit and preliminary transformer. Units can be illuminated in all desired colours with the glass shelf with RGB LED lamps. Later fitting is not possible.

Remote control for LED lamps: Type **3333** 97.

This luminaire contains built-in LED lamps of the energy classes A++ to A.

The lamps cannot be changed in the luminaire. 12 V

Article	Glass shelf with LED lamps	Glass shelf with RGB LED lamps
	for 70 cm wide assembly units; 3.0 W	for 70 cm wide assembly units; 5.2 W
Order no.	30070	32070
RRP *	262,-	453,-

Fitted shelf for sideboards and highboards

Wall shelves

Wall shelves in white lacquer, grey lacquer, natural oak or core walnut. Please state the required version clearly in the order!

Article	Fitted shelf
H x W x D in cm	1.6 x 66.6 x 37.7
Order no.	3702
RRP *	59,-

Article	Wall shelves				
H x W x D in cm	2.6 x 70 x 25 2.6 x 140 x 25				
Order no.	3672	3642			
RRP *	137	180			

High-gloss care set

Polish, polishing sponge and polishing cloth (incl. instructions) for protecting and maintaining the high-gloss surfaces

Article	High-gloss care set
Order no.	4444
RRP *	46,-

Type list



made in germany

Max. load of glass bonnets: 20 kg

1 flap with 1 partition 1 glass bonnet **Wall units** 1 flap 1 door

1 glass bonnet (38.4 cm high); (38.4 cm high); 1 flap

1 flap with 1 partition

Please he sure to state the required handle position when ordering wall units with door (see here the information on the introductory page).













1 wooden/glass door

Article	Wall unit 2R Wall unit 4R					
H x W x D in cm	38.4 x 70 x 34	38.4 x 140 x 34	76.8 x 70 x 34	76.8 x 70 x 34	76.8 x 140 x 34	76.8 x 70 x 34
Order no.	3222	3252	31421 L / 31422 R	3172	3152	31821 L / 31822 R
RRP *	420,-	618,-	526,-	832,-	1.201,-	905,-

LED lamps for wall units

Glass shelf with LED lamps; incl. footswitch and preliminary transformer. Later fitting is not possible.

Remote control for LED lamps: Type **3333** 97.- This luminaire contains built-in LED lamps of the energy classes A++ to A. The lamps cannot be changed in the luminaire. 12 V

Article	Glass shelf with LED lamps				
	for 70 cm wide wall units; 3 W for 140 cm wide wall units; 6.5 W for type 31821 L / 31822 R; 3 W				
Order no.	30071	30040	30072		
RRP *	255,-	321,-	246,-		

RGB LED lamps for wall units

Glass shelf with RGB LED lamps; incl. remote control unit and preliminary transformer. Units can be illuminated in all desired colours with the glass shelf with RGB LED lamps. Later fitting is not possible.

> This luminaire contains built-in LED lamps of the energy classes A++ to A. The lamps cannot be changed in the luminaire. 12 V

Article	Glass shelf with RGB LED lamps					
	for 70 cm wide wall units; 5.2 W for 140 cm wide wall units; 8 W for type 31821 L / 31822 R; 5.2 W					
Order no.	32071	32040	32072			
RRP *	437,-	592,-	311,-			

Open wall units, angled glass shelves

Open wall units in white lacquer, grey lacquer, natural oak or core walnut. Please state the required version clearly in the order!

Rear wall and bottom shelf in white lacquer or grey lacquer. Not available in wooden versions!

Max. load of open wall units and angled glass shelves: 20 kg











Article	Open wall unit 2R	Open wall unit 4R	Open wall unit 2R	Open wall unit 8R	Angled glass shelf 2R	
H x W x D in cm	34.9 x 76.8 x 31.7	76.8 x 34.9 x 31.7	34.9 x 153.6 x 31.7	153.6 x 34.9 x 31.7	38.4 x 70 x 32	38.4 x 140 x 32
Order no.	3735	3736	3745	3746	3782	3752
RRP *	288,-	288,-	404,-	404,-	618,-	832,-

Dining tables and chairs

You will find the dining tables and chairs in the separate now! dining chapter.

Wardrobes

You will find the wardrobes in the separate now! wardrobes chapter.

Beds

You will find the beds in the separate now! sleeping chapter.



Notes

Sketch raster for the now! no.14 range

Type list



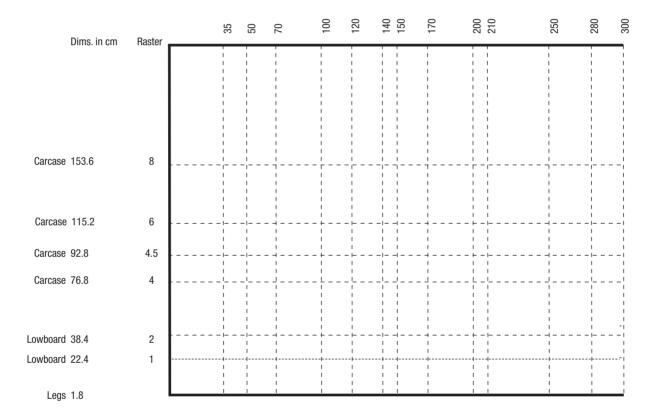
Please superimpose unlined paper and write firmly. In order to avoid slipping, use 2 paper clips or fold the edge of the drawing sheet.

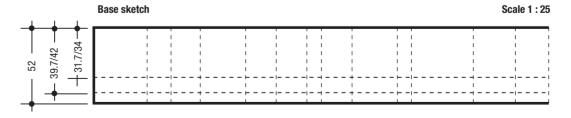
made in germany

Check list

- 1.) Do the **sketch** and the **order** match? Do the **dimensions** and the **sketch** match the type number? Are all **type numbers** correctly stated in the sketch? Can one see the position of **door hinges**? 2.) Are all **type numbers** correctly stated in the sketch? Can one see the position of **door hinges**? 3.) In combinations of **wooden**, **lacquer and high-gloss lacquer versions**: is it clear which units are to be delivered in which version? 4.) Are all **accessories** such as fitted glass shelves with lamps (later assembly not possible) etc. included in the sketch? 5.) Is this an **additional order**? If so, when was the **original order**? If possible, include a sketch on which the existing and new units are clearly marked.

Please also remember the planning notes on the introductory pages!





Important note!

Please do not forget to include the following details with each order. This avoids time-consuming correspondence and unnecessary delays in delivery.

	Version(s)	Customer	Date	Commission
ı				